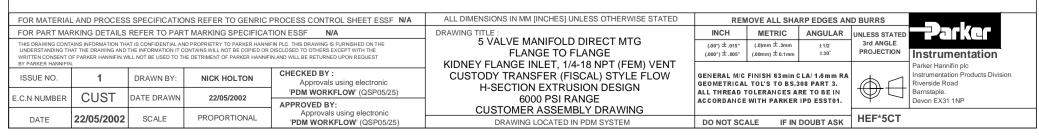
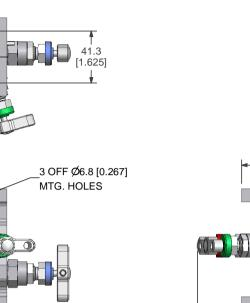


5 VALVE MANIFOLD DIRECT MTG INLET : KIDNEY FLANGE VENT : 1/4-18 NPT (FEM) MATERIAL OF CONSTRUCTION : SEE 'H-SERIES MATERIAL SPEC'.





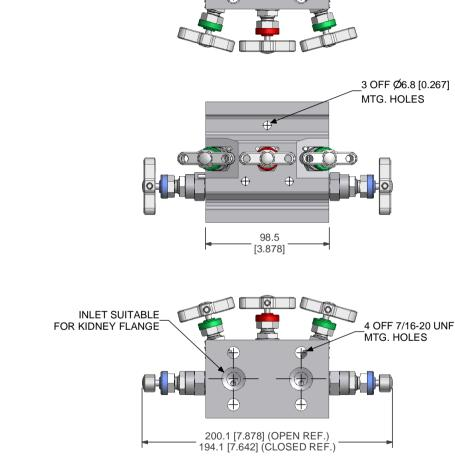
62.0 [2.441]

31.8

[1.252]

98.0 [3.858] (OPEN REF.) 95.4

[3.756]



54.0

[2.125]

4 OFF

Ø12.0 [0.472]-MTG. HOLES